





Cost Modeling as a Tool to Improve Child Care Policy

Presented by Theresa Hawley,

Center for Early Learning Funding Equity

Phoenix, Arizona | October 2-4, 2023

How are cost models being used?



Increasing subsidy reimbursement rates for child care providers (DC, MA, NM, VT)



Raising income eligibility guidelines to increase access to child care (NM, VT, WA)



Lower or cap family copayments (RI, OR, VT, WA)



Improve compensation for early childhood workforce (DC, IL, MN, VT)





Vermont's 2023 Child Care Bill



Cost Model & Revenue Study

In 2021, Vermont legislature commissioned a cost and revenue study (Act 45) to understand how much it would cost to create an early care and education system that provides:

- affordable access to quality child care for families, and
- Fair compensation to the early childhood workforce.



Act 76

Historic investment with transformative changes in the child care system:

- Expand income eligibility to 575% FPL
- Significant reduction to family copayments and none for families under 175% FPL
- Increase reimbursement rates based on the true cost of providing quality child care
- Sustain the early childhood workforce through "Readiness Payments"
- Funded through new Payroll Tax



Vermont: Real Impact of Policy Changes

Infant & toddler program in central Vermont will move from a budget deficit to surplus

Year 1	Year 2
--------	--------

_			
Γ		h	n
Ca	5		

• Tuition \$264,500

• Subsidy \$158,009

Staff discounts (\$24,865)

Cash Out

Staff wages & benefits \$417,044

Non-Personnel expenses \$31,754

Ending Cash Year 1 (\$51,154)

Cash In

• Tuition \$144,300

• Subsidy \$366,998

Staff discounts

(\$27,125)

Cash Out

Staff wages & benefits \$442,381

Non-Personnel expenses

\$32,583

Ending Cash Year 2

\$9,209



Initiating or Shaping a Cost Model in Your State or Community





Common Questions about Cost Modeling



How does this important process get started?



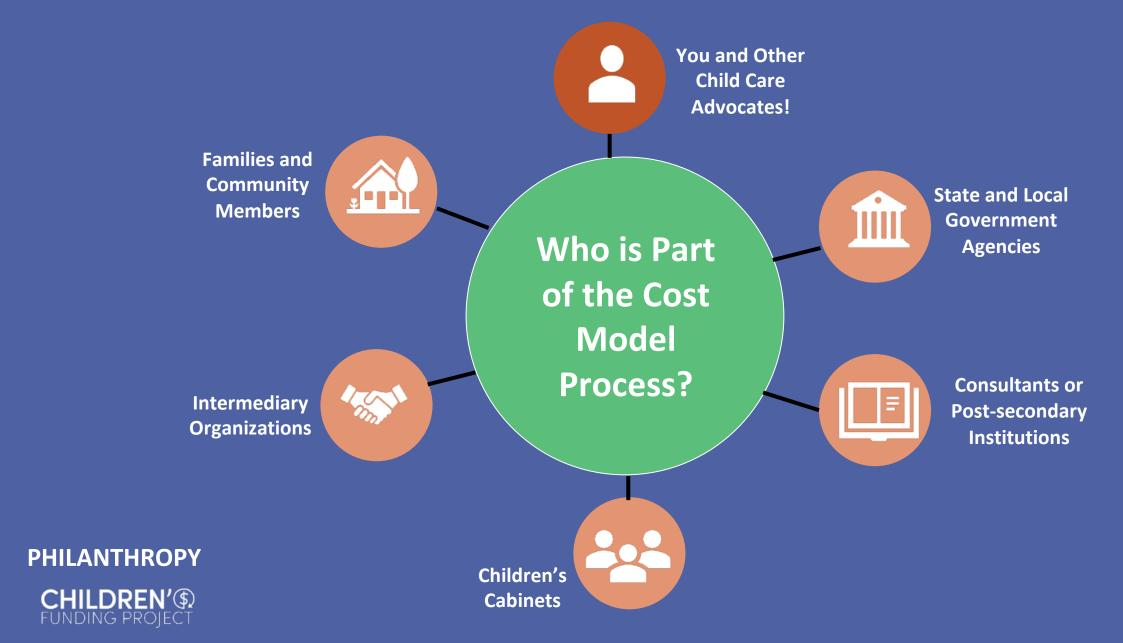
How can I organize others around cost modeling?



What collective actions can I take to be a part of the cost modeling process in my community?



Who are the People Involved in a Cost Modeling Process?



How to Get Started!



Educate

Spread the work and educate others about what cost models are and why they can be an important tool to transform your child care system.



Organize

Organizing is about building power through relationships.



Ask

Depending on your state or community, securing a cost model might require legislation. Find a champion in your state legislature or city council.





Considerations for the Process

Strategies to Secure Funding:

- 1. Partner with the relevant public agency responsible for the program or policy decisions you want to impact;
 - Bring together policymakers, intermediaries, funders, and business leaders who can help make the case that existing public funds for early childhood are insufficient;
- 2. Initiate a cost model process on your own
 - Be persistent, build relationships, organize with others;
 - Partner with nonprofit advocacy groups
 - Reach out to local foundations, philanthropists, and business leaders for financial support.

Develop an Advisory Panel:

- Cost models are strongest with input from stakeholders representing a diverse set of perspectives;
- Work with the relevant agency or coordinating organization to ensure the process includes an advisory panel to inform and monitor the process.
- If there is resistance, remind everyone involved that there will be greater community buy-in, greater accuracy and greater support if the process is inclusive and community driven.
- Once the process is underway, providers and stakeholders can influence the process through:
 - Surveys
 - Focus groups
 - Public meetings





Considerations for Implementation

- People are often surprised by the dramatic gap between their state or community's existing funding for a program or services and the true cost of that program or service.
- This can raise valid questions about where to find funding to fill the gap.
- There are <u>multiple and innovative funding</u>
 <u>sources</u> that communities are championing to
 push against long-held scarcity mindset
- <u>Creating actionable steps</u> to seek these funding sources will require a coordinated political strategy and additional partnerships.
- Children's Funding Project is a nonprofit social impact organization that helps communities and states expand equitable opportunities for children and youth through strategic public financing.





Live Demo of Opportunities Exchange Budget Template



Thanks

Get In Touch

Children's Funding Project works with policymakers, public agencies, advocates, and funders.

2101 L Street NW Suite 800 Washington, DC 20037

(202) 331-4450

admin@childrensfundingproject.org

(2) childrensfundingproject.org

@FundOurKids

linkedin.com/company/childrens-funding-project/

CHILDREN' (\$)
FUNDING PROJECT





What is a cost model?

A cost model is a budget built with the capacity to answer critical questions that are relevant to operations and forecasting What is the annual cost per child to serve infants, toddlers, preschoolers, and school age children?

What might happen to my center's bottom line if I converted some preschool classrooms to 2-yr old classrooms? What percentage of this program's budget is going to the classroom vs to administrative costs?

How much more revenue per child (or per classroom) would I need to increase my teacher's wages to a competitive level?



A Cost
Model
starts
with a
basic
budget

PERSONNEL COSTS	
Salaries/Wages	
Owner/FCC Educator	\$ 48,880
Assistant	\$ -
Substitute	\$ 3,205
Other	\$, -
Other	\$ -
Total Salaries/Wages	\$ 52,085
Benefits/Payroll Taxes	
FICA	\$ 3,985
Health Insurance	\$ 1,064
Worker's Compensation	\$ 21
Retirement	\$ -
State Unemployment Tax	\$ 46
Federal Unemployment Tax	\$ 192
Other Fringe	\$ -
Total Benefits/Payroll Taxes	\$ 5,308
NON-PERSONNEL COSTS	
Food	\$ 10,200
Legal/Audit/Accounting support	\$ 700
Child Care Equipment Repair/Depreciation	\$ 661
Supplies & Equipment (Incl. Office & Educational)	\$ 1,070
Insurance: Liability/Business	\$ 700
Staff training & education	\$ 513
Telephone & Internet	\$ 1,272
Rent/Lease/Mortgage	\$ 7,133
Homeowner's Insurance	\$ 288
Utilities (gas, electric) & general home repairs	\$ 1,777
Repairs and Maintenance, cleaning for home	\$ 317
Consultation Services	\$ 500
Transportation for field trips	\$ 306
Miscellaneous	\$ 1,634
Total Non-Personnel Costs	\$ 27,071
OTHER EXPENSES/RESERVES	
Reserves/Capital Recoup	\$ -
Indirect Admininstration	\$ -
Total Other Costs	\$ -
TOTAL HOME EXPENSES	\$ 84,464



Costs can be allocated across age groups to produce per-child costs

Allocation of costs by age group						
Personnel	FTE	Salary	Total Expense	Infant/Toddlers	Twos	Preschool
Site Director	1	80,000	80000	16,410	12,308	51,282
Additional Professional Staff (out of classroom)/Assistant Principal	2.75	55,000) 151250	31,026	23,269.23	96,955
PreK Lead Teachers	2.73				23,209.23	212,000
Birth - 3 Lead Teachers	6	43,000	258,000	172,000	86,000	
Teacher Assistants	11	35,000	385000	140,000	70,000	140,000
Classroom Aides	11	29,250	321750	128,700	64,350	128,700
Lead Floater teacher/sub	2.2			44,000	22,000	44,000
Assistant floater teacher/sub	2.2	32,000	70400	28,160	14,080	28,160
Family Support Specialist	5	40,000	200000	41,026	30,769	128,205
Cook	1	28,000	28000	5,744	4,307.69	17,949
Administrative support	1	40,000	40000	8,205	6,153.85	25,641
Janitor/maintenance	1	28,500	28500	5,846	4,384.62	18,269



A cost model uses variables and formulas to answer key "what questions


Instead of building a budget with static numbers, a cost model uses Excel formulas

Examples:


- The total cost of educational supplies = (per-child cost) x (# of children)
- Total lead teacher salaries = (# of classrooms) x (#FTE lead teachers per classroom) x (lead teacher average salary)

In a cost model, each of these variables can be changed to discover what the impact would be on overall cost and program financial viability





Live Demo of Program Cost Model



Cost Modeling for Policy

How states are using cost modeling to design child care financing strategy





Historically, the federal Administration for Children and Families (ACF) has guided states to focus on comparing reimbursement rates to market **prices**.

Goal: 75th percentile of market rates

Now, federal regulations <u>also</u> require states to look at the **cost** of providing services.

Goal: Meeting the "true cost of care" for high-quality services



Prices and Costs
are two primary
sets of
information
needed to set
subsidy rates
and overall
funding policy
for child care

	Prices	Costs		
Tool used	Market Rate Survey	Basic Cost Analysis	"Cost of Quality" Analysis	
What it answers	How much are providers charging private-pay families for care?	How much does it cost providers to operate their programs while meeting required health and safety standards?	How much does it cost providers to operate their programs with high quality and adequate compensation?	
Why we use it	To understand the extent to which subsidy rates allow parents to access the full market of available care	To understand the extent to which subsidy rates and market rates allow providers to cover the current cost of care	To understand the funding that will be needed to sustainably implement high quality services	



What a Policy-Focused Cost Model Is, and What it is Not

A cost model is

- A representation of a 'typical' child care center or home-based program using strong business practices
- Informed by extensive data collection and analysis of the state's ECEC data and other publicly-available data
- 'Pressure-tested' by providers, state administrators and other state-based experts
- Aligned with the Provider Cost of Quality Calculator (PCQC) data points
- Meant to inform state funding and policy decision-making

A cost model is not

- A program-by-program representation of actual daily costs of any one child care center or home
- Meant to be used by providers for budgeting purposes
- Meant to be used as the sole driver of reimbursement rates paid to providers by the state
- Only relevant for understanding child care—preschool funding systems need cost models, too!
- Only representative of subsidized child care—rather it is meant to *model* the entire ECEC system in your state











www.oppex.org



www.civstrat.com



Phoenix, Arizona | October 2-4, 2023